

WWW.AFN.PT | SALES@AFN.PT | FACEBOOK.COM/AFN4X4



The Company

Founded in 1995, AFN - 4x4 Accessories dedicates itself to the production and commerce of all-terrain accessories. Its constant concern in its customers total satisfaction, and in the ideals of innovation and transformation have granted a position of notability both in the national and international panorama.

The only company in Portugal in the mass production of 4x4 accessories, relies on specialized and experienced technicians, with the most adequate knowledge, to an efficient response capability to its customers demands.

Thanks to the specialization in the several areas of design and manufacture and to a constant investment in technology, AFN has been broadening its wide range of products, without ever neglecting the quality factor.

4x4 Accessories

In its diversity of products we can include, with all-terrain quality, protection, safety and aesthetic accessories.

And it is here that AFN invest on the best technology, the best cut precision of the raw material, and the transformation of products with the quality recognized in the marketplace.

AFN has, at its disposal, resources to test and analyse the resistance of its products and stands in the front row regarding the European homologation of materials dedicated to all terrain.

The contact with the most important test laboratories for vehicles, both in England, Spain and Germany, provides AFN with the know-how to manufacture a wide range of quality products.

Our Design Approach

AFN designs each accessorie taking into consideration the original model lines and fixing points. We refuse to have a "one design fits all" solution and we are always looking foward to embrace new challenges on how to adjust a new product into a new model! The days of just throwing on a bit of steel together to form a protection system are gone. AFN is leading the way modern vehicle protection components are manufactured. Other will follow, and it won't be long where the AFN approach to Styling, Fit, Form and Function will become the benchmark for all other manufacturers.







INDEX

AFN 4x4 Accessories

Product: Radiator Skid Plate Part Ref.: 48002871

Product: Sump Guard Skid Plate

Part Ref.: 48002872 Product: Gearbox Skid Plate

Part Ref.: 48002873

Introduction 2

1 Checklist 4


Product 48002871 Product 48002872 Product 48002873

2 Fitting Instructions 6

3 LC300 Catalogue

4 Warranty Terms 16









- In this section you have a checklist with all parts included for the installation of your AFN product
- This product should be installed as demonstrated in the product fitting instructions
- If verified that any component is damaged, please contact your nearest AFN distributor
- The specified parts will only fit in the models specified by AFN
- Do not modify any component of the product

This checklist is for product **48002871**, **48002872** and **48002873**.

48002871

NUMBER	DESCRIPTION	REFERENCE	QTY
1	Radiator Skid Plate - Toyota LC300 2022	46011489	1x
2	Bolt M8x30	45001520	2x
3	Washer M8	45001267	2x

48002872

NUMBER	DESCRIPTION	REFERENCE	QTY
2	Bolt M8x30	45001520	4x
3	Washer M8	45001267	4x
4	Sump Guard Skid Plate - Toyota LC300 2022	46011490	1x

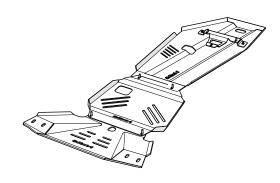
48002873

NUMBER	DESCRIPTION	REFERENCE	QTY
2	Bolt M8x30	45001520	4x
3	Washer M8	45001267	4x
5	Bolt M8x25	45001537	4x
6	Aluminium	46010187	2x
7	Gearbox Skid Plate - Toyota LC300 2022	46011491	1x
8	Gearbox Bracket	47002813	1x

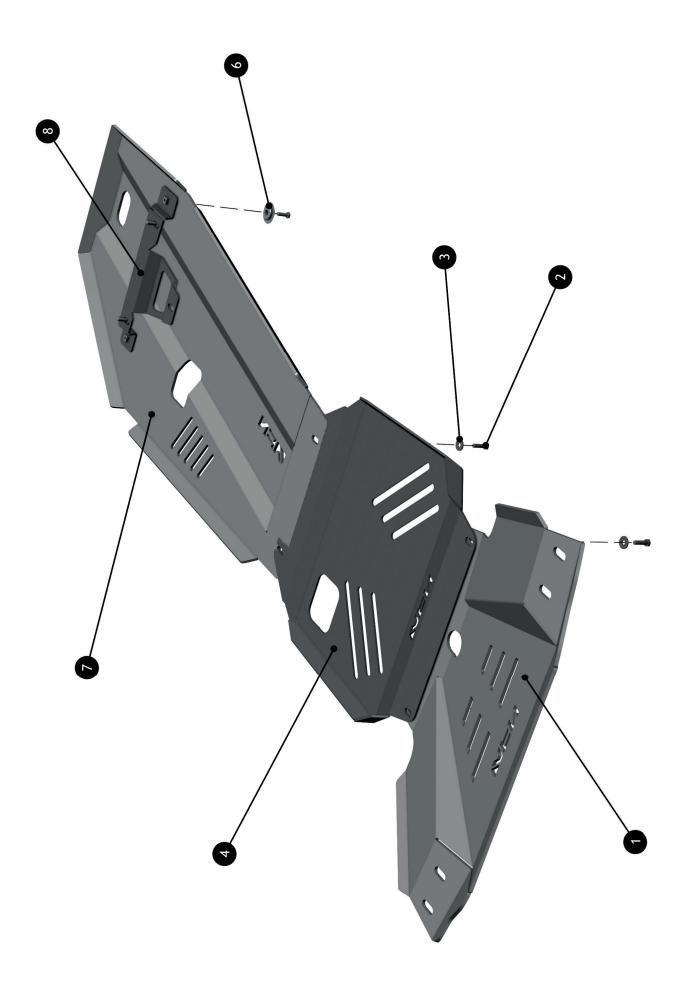
Please note that the quantities of bolts and washers supplied are always the same, we don't take into consideration if you buy the all kit of Underbody Protections. If this occurs, you'll have some extra bolts and washers.

Engine Number: F33A-FTV

All the Underbody Protections were developed taking into consideration this Engine Number.











WARNING:

Before you begin installation, read all instructions thoroughly. Proper tools will improve the quality of installation and reduce the time required.

- This product should be installed as demonstrated in the Product «Fitting Instructions»;
- The specified parts, will only fit the models specified by AFN;
- Do not modify any component of the product;
- It is recommended that this product is installed by specialized and trained personnel;
- AFN doesn't take responsability for changes made in the vehicle by its manufacturer;
- Work safely and use specialized tools at all times;
- Always use protective gear.









Size	Torque Nm	Torque Ibft
M6	9 Nm	7 lbft
M8	22 Nm	16 lbft
M10	44 Nm	32 lbft
M12	77 Nm	57 lbft

Mouting Time

- 2 hours
- 2 persons (recommended)

Tools Required









- Wrench
- Wire cutter
- Ratchet wrench
- Crane



Step 0

Start by placing the vehicle in a lift, so it's easier to remove the *OEM** Underbody Protections and the new AFN Underbody Protections.



Step 1

Start by removing the OEM* Underbody Protection from the vehicle.

4x OEM* bolts.

both OEM* Also remove Recovery Points.

2x OEM* bolts on each.





Step 2

Then, remove the next OEM* Underbody Protection from the vehicle.

7x OEM* bolts.

Check the circles to see where the bolts are.





Step 3

Finally, remove tht OEM* Bracket from the vehicle.

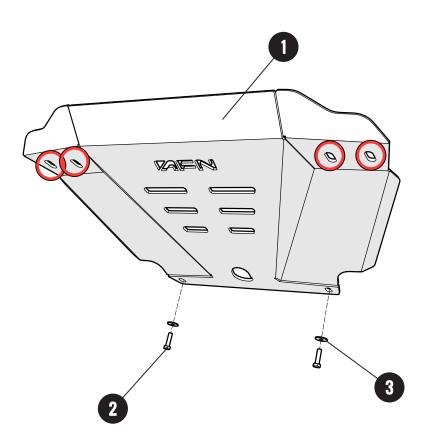
4x OEM* bolts.

Check the circles to see where the bolts are.

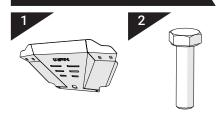


Step 4 - Fitting the AFN Radiator Skid Plate in the Vehicle

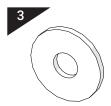
Preview







x1 Radiator Skid Plate x2 Bolt M8x30 Toyota LC300 2022



x2 Washer M8



Step 4 - Fitting the AFN Radiator Skid Plate in the Vehicle

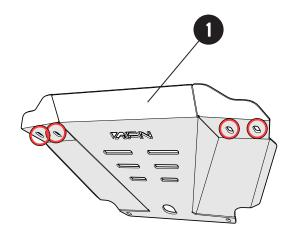
Installation

ATTENTION!

Fit the AFN Radiator Skid Plate(1) in the vehicle.

Use 4x OEM* Bolts, the same of the previously removed from the OEM* Recovery Point.

Just finger tight all bolts Do Not tighten yet.



Then, fit the lower part of the AFN Radiator Skid Plate(1) in the vehicle.

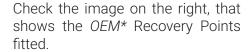
Use 2x Bolts M8x30(2) with 2x Washers M8(3).

ATTENTION!

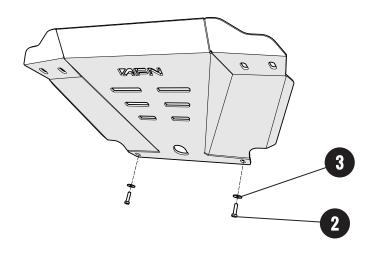
If you have the AFN Sump Guard Skid Plate(1) to be fitted in the vehicle proceed to the next step.


Just finger tight all bolts

Do Not tighten yet.



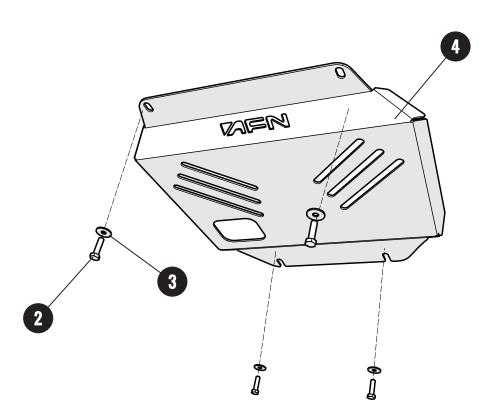
If you have done it correctly, this is what it should look like.

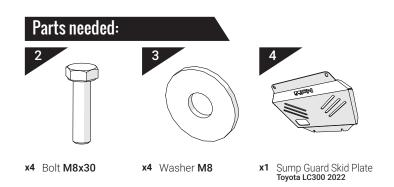




Step 5 - Fitting the AFN Sump Guard Skid Plate in the Vehicle

Preview





Step 5 - Fitting the AFN Sump Guard Skid Plate in the Vehicle

Installation

ATTENTION!

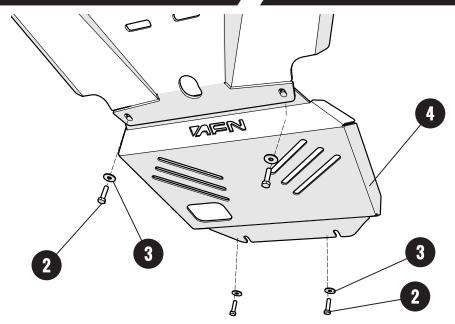
Please note that if you have the AFN Radiator Skid Plate - 48002871 fitted, there are some bolts that will not be used, because they are the same.

Fit the AFN Sump Guard Skid Plate(4) into the Vehicle, above the AFN Radiator Skid Plate(1).

Use 2x Bolts M8x30(2) and 2x Washers M8(3).

Just finger tight all bolts

Do Not tighten yet.



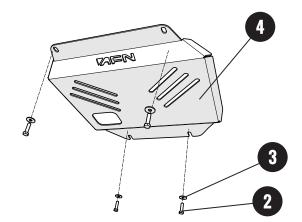
ATTENTION!

If you have the AFN Gearbox Skid Plate(7) to be fitted in the vehicle proceed to the next step.

Just finger tight all bolts


Do Not tighten yet.

Then, use 2x Bolts M8x30(2) with 2x Washers **M8(3)**.



If you have done it correctly, this is what it should look like.

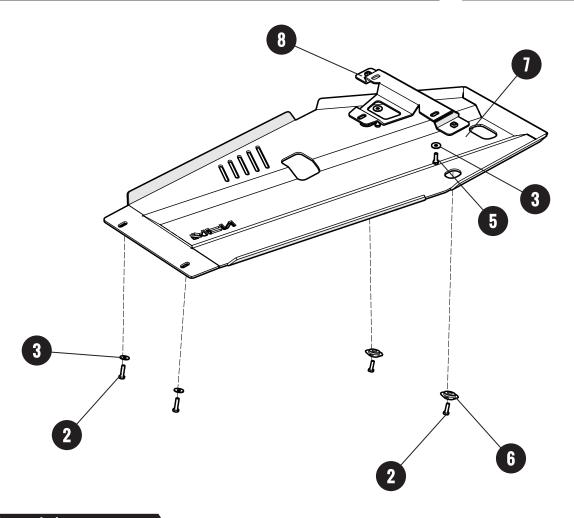
Once everything is correctly fitted, Give the final torque.



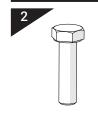


Step 6 - Fitting the AFN Gearbox Skid Plate in the Vehicle

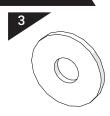
Preview



Parts needed:



x4 Bolt M8x30



x4 Washer M8



x4 Bolt M8x25





x2 Aluminum Sleeve M8 x1 Gearbox Skid Plate x1 Gearbox Bracket Toyota LC300 2022





Step 6 - Fitting the AFN Gearbox Skid Plate in the Vehicle

Installation

ATTENTION!

Please note that if you have the AFN Gearbox Skid Plate - 48002872 fitted, there are some bolts that will not be used, because they are the same.

Take on both Gearbox Bracket(8) and Gearbox Skid Plate(7) and fit them together.

Use 2x Bolts M8x25(5) and 2x Washers M8(3).

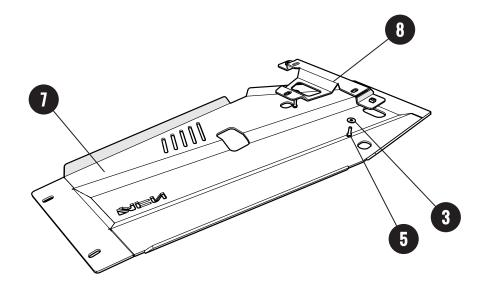
Once everything is correctly fitted, Give the final torque.

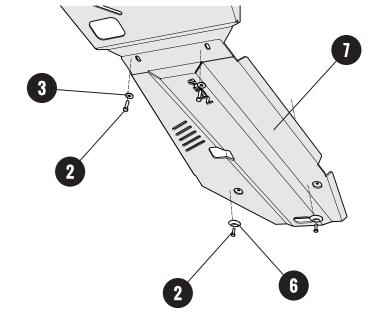
Once that is done, with help of another person or a crane, fit the Gearbox Skid Plate(7) in the vehicleabove the AFN Sump Guard Skid Plate(4).

Use 2x Bolts **M8x30(2)** with 2x Washers M8(3) and 2x Bolts M8x30(2) with 2x Aluminum Sleeves M8(6), as showed in the image.

If you have done it correctly, this is what it should look like.

Once everything is correctly fitted, Give the final torque.







Step 7 - Final Result

Your new AFN UNDERBODY **PROTECTIONS** are now installed on your Toyota Land Cruiser 300!

Have Fun!



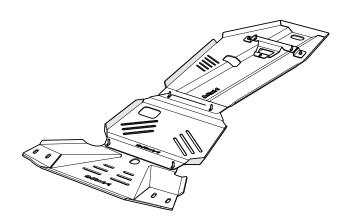
Reminder!

Before operating a vehicle fitted with an **AFN Underbody Protections**:

- Make sure all fittings are tightened

Maintenance | Care

Periodically check and tighten all nuts. Stripped, fractured or bent bolts or nuts need to be replaced.







AFN 4x4 Accessories is becoming a well known brand for its products due to its quality, design and safety which are challenged for thousands of people everyday, worldwide.

In its diversity of products we can include, with all-terrain quality, protection, safety and aesthetic accessories. With that being said, AFN 4x4 has some other accessories that every offroad passionate would like to have, such are Body Protections, Underbody Protections, Light Holders, Storage (Wheel Supports and Jerry-can carriers) and others related to the Aesthetics.

We have some 4x4 accessories that combine with the original model lines that if you take a closer look you will see that they don't appear to be an accessorie, but a must-have.

Please be in mind that some accessories are available only to some models. Feel free to check all the products that may interest you in our website at: www.afn.pt

NO PHOTO YET

Ref.: 4800XXXX - Bull Bar w/ Fog Lights



Ref.: 48002866 - Rear Bumper w/ Wheelcarrier



Ref.: 48002873 - Gearbox Skid Plate

NO PHOTO YET

Ref.: 4800XXXX - Bumper w/ Fog Lights



Ref.: 48002871 - Radiator Skid Plate

NO PHOTO YET

Ref.: 4800XXXX - Side Steps

NO PHOTO YET

Ref.: 4800XXXX - Rear Bumper w/ trailer



Ref.: 48002872 - Sump Guard Skid Plate

NO PHOTO YET

Ref.: 4800XXXX - Nerf Bars



AFN4x4 products are warranted free from defects in materials and workmanship for a period of two (2) years from the date of initial retail purchase. Third-party components are delivered under the original manufacturer warranty.

Under the present warranty, **AFN4x4** obligation shall be limited to repairing, replacing or crediting, at its option, any part found to be defective.

AFN4x4 does not warrant or make any representations concerning its goods when:

- a) The products are purchased used, scratch and dent or when the box was opened.
- b) The products are not installed, used, and maintained strictly in accordance with AFN4x4's instructions.
- c) The products are installed in vehicles that are used in competition.
- d) The products are installed in vehicles fitted with aftermarket non-standard tires with diameters in excess of OEM* specifications.
- e) The products are installed in vehicles with engines that have been modified to increase performance.

AFN4x4 will not be responsible for goods damaged in transit. If any goods arrive damaged, please contact the **AFN4x4** as soon as possible. **AFN4x4** will assess and may arrange to have the damaged goods returned to a **AFN4x4** Distributor and arrange for a replacement of the goods. Damaged goods must be returned in the condition received by you with all original packaging, accessories and/or manuals. If they are not returned in same condition sent there may be an additional fee charged.

To file a claim under this warranty please contact **AFN4x4** at +351 256 808 300 or via email at **geral@afn.pt** to request a *Returned Goods Authorization (RGA)* number and instructions for returning the defective component.

